CLIL: CHANGE LEARNING INTO LIVING!

CLIL Methodology Course Lesson #1 October 16th 2024



Dr. Angela Panzarella, IIS Falcone-Righi, Corsico (MI)





Teacher Trainer

Dr. Angela Panzarella


Angela Panzarella is an English teacher in secondary school (ISCED 3), English and CLIL teacher trainer and Erasmus+ and eTwinning Ambassador for Schools.

She's also a musician, indeed she's a bass player.



GETTING TO KNOW EACH OTHER











INTRODUCE YOURSELF

Learners talking time

- How would you describe/define yourself as a person? - How would you describe/define yourself as a teacher?
- How would you describe/define yourself as a learner?



- Mentimeter activity
- Tagul activity
- Bitmoji activity
- Padlet activity







Padlet of the Course: A repository and a Learning Diary

- Create your own learning diary on Padlet and organise it in
- 2. Download Bitmoji and create your avatar. 3. Choose as many words or adjectives which better represent
- 4. Create a wordart in tagul with these words (www.tagul.com)
- 5. Go to the padlet using the QR code in this page, create a
 - video with your speech and post it.
- 6. Listen to some videos of your colleagues, choose at least 2 and leave a video comment under each one.
 - Go to your padlet and post: your video presentation, your tagul and your avatar













What are your expectations for this course?

- Mentimeter activity
- 2. Tagul activity
- After answering the questions, upload your products on your personal padlet









INDEX

- 1. What is CLIL
- 2. Theoretical foundations of CLIL
- 3. Theoretical foundations and approaches
- 4. Key principles of CLIL
- 5. CLIL lesson planning and implementation
- 6. CLIL strategies for learners
- 7. CLIL examples and takeaways
- 8. CLIL in Italy







BRAINSTORMING TIME



What comes to your mind if I say CLIL?

- Mentimeter activity
- 2. Tagul activity
- 3. Padlet activity



WHAT IS CLIL

CLIL, or Content and Language Integrated Learning, is an innovative approach that allows students to learn a subject and a foreign language simultaneously.

This holistic method fosters deeper understanding, improved language skills, and enhanced critical thinking abilities.

















THEORETICAL FOUNDATIONS ...

BILINGUAL EDUCATION

CONSTRUCTIVISM

SOCIO-CULTURALISM

CLIL builds on the principles of bilingual education, utilizing the target language as a medium of instruction to develop proficiency in both the subject and the language.

CLIL is grounded in constructivist learning theory, where learners actively construct their own understanding through meaningful interactions

CLIL recognizes the social and cultural contexts of language learning, fostering collaboration and authentic communication in the classroom.



...AND APPROACHES OF CLIL

COGNITIVISM

COMMUNICATIVE APPROACH

AUTHENTICITY

CLIL draws on cognitive theories that emphasize the interconnectedness of language, content, and thinking. It challenges students to actively engage with the material, promoting higher-order skills.

CLIL emphasizes
authentic
communication and
language use in the
context of
subject-specific content.

CLIL emphasizes the use of authentic materials and real-world tasks to engage learners.



KEY PRINCIPLES OF CLIL









4C (or even 5!)

CLIL focuses on the integration of Content, Communication, Cognition and Culture.

Recently a 5th C arrived: Community!!!

Scaffolding

Lorem ipsum dolor sit amet, consectetur adipiscing.

Learner Centred Approach

CLIL classrooms
prioritize active student
engagement, fostering
learner autonomy and
problem-solving skills.

Intercultural Awareness

CLIL cultivates an understanding and appreciation of diverse cultures, promoting global citizenship and intercultural competence.



CLIL LESSON PLAN AND IMPLEMENTATION

NEEDS ANALYSIS

LESSON DESIGN

EVALUATION

Assess learners'
language proficiency
and subject knowledge
to inform lesson
planning.

Give an INPUT!

Integrate content and language objectives, using Bloom's taxonomy to promote higher-order thinking skills Clearly define the subject-specific learning outcomes for the lesson. Incorporate SCAFFOLDING techniques to support students' language and content learning.

Monitor student progress and adjust lesson plans based on formative and summative assessments.

Provide gamification and apps for evaluation, too!

Grazie



See you soon!

angela.panzarella@gmail.com

